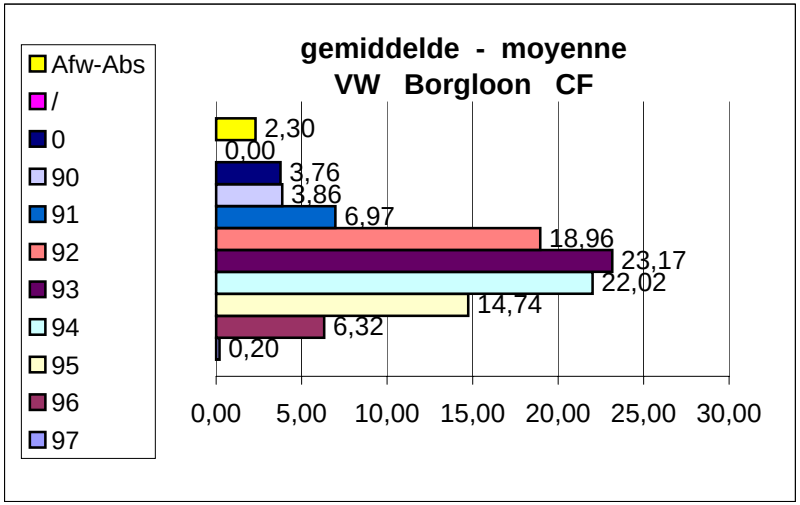
gemiddelde - moyenne
VW Borgloon CF
Afw-Abs
/
0
90
91
92
93
94
95
96
97
2,30
0,00
3,76
3,86
6,97
18,96
23,17
22,02
14,74
6,32
0,20
0,00 5,00 10,00 15,00 20,00 25,00 30,00

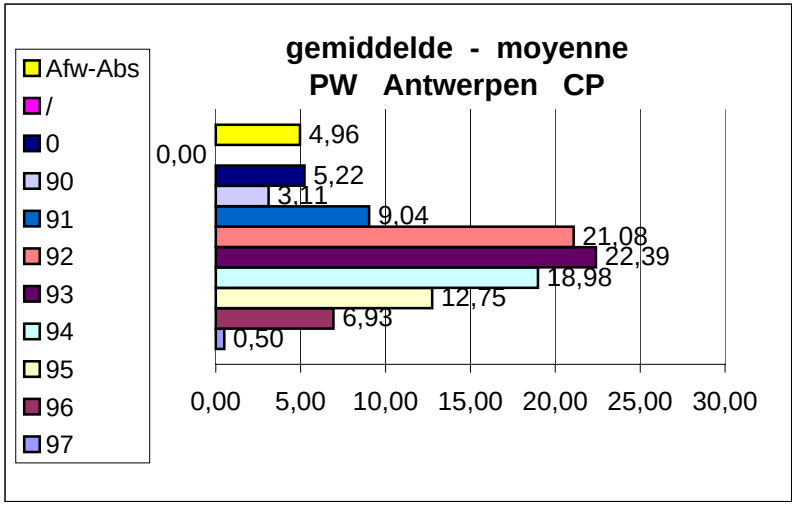
gemiddelde - moyenne
PW Antwerpen CP
Afw-Abs
/
0
90
91
92
93
94
95
96
97
0,00
4,96
5,22
3,11
9,04
21,08
22,39
18,98
12,75
6,93
0,50
0,00 5,00 10,00 15,00 20,00 25,00 30,00

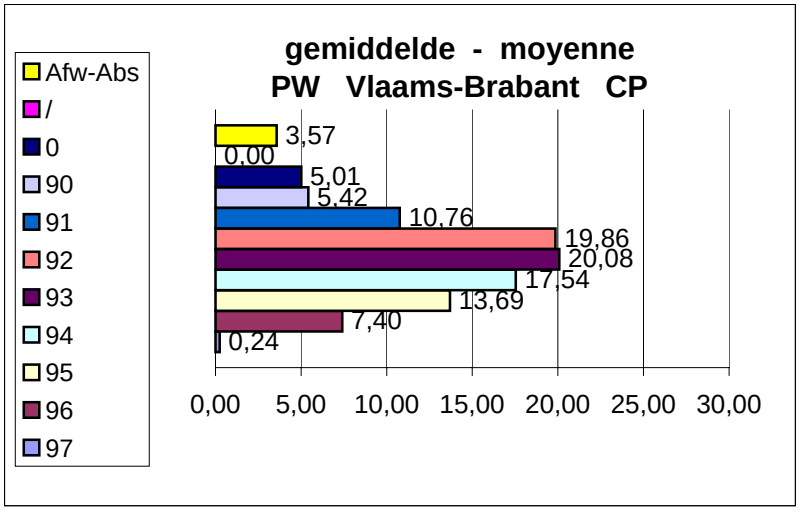
gemiddelde - moyenne
PW Vlaams-Brabant CP
Afw-Abs
/
0
90
91
92
93
94
95
96
97
3,57
0,00
5,01
5,42
10,76
19,86
20,08
17,54
13,69
7,40
0,24
0,00 5,00 10,00 15,00 20,00 25,00 30,00

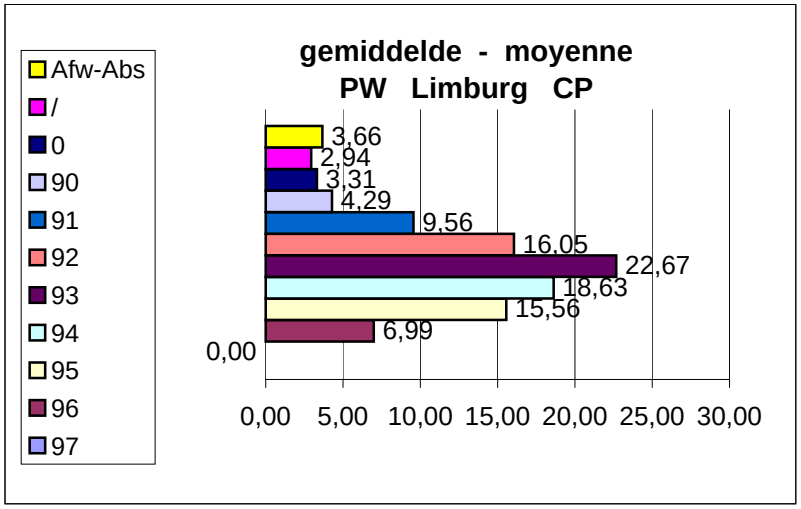
gemiddelde - moyenne
PW Limburg CP
Afw-Abs
/
0
90
91
92
93
94
95
96
97
3,66
2,94
3,31
4,29
9,56
16,05
22,67
18,63
15,56
6,99
0,00
0,00 5,00 10,00 15,00 20,00 25,00 30,00

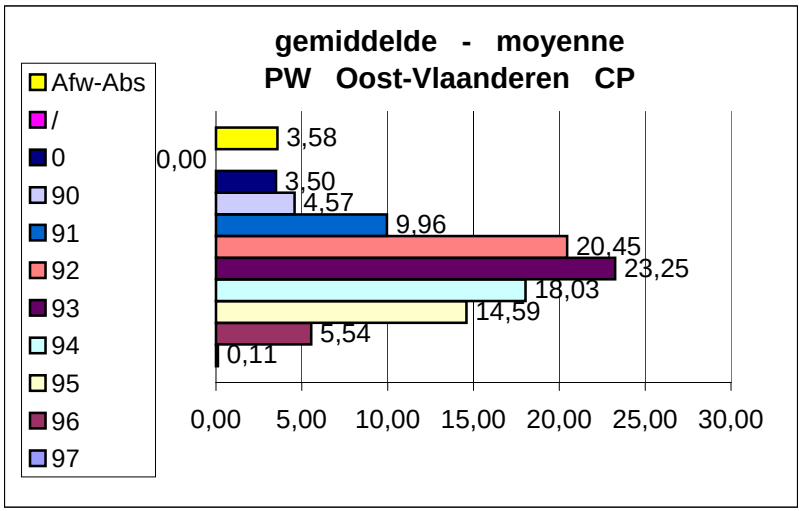
gemiddelde - moyenne
PW Oost-Vlaanderen CP
Afw-Abs
/
0
90
91
92
93
94
95
96
97
0,00
3,58
3,50
4,57
9,96
20,45
23,25
18,03
14,59
5,54
0,11
0,00 5,00 10,00 15,00 20,00 25,00 30,00

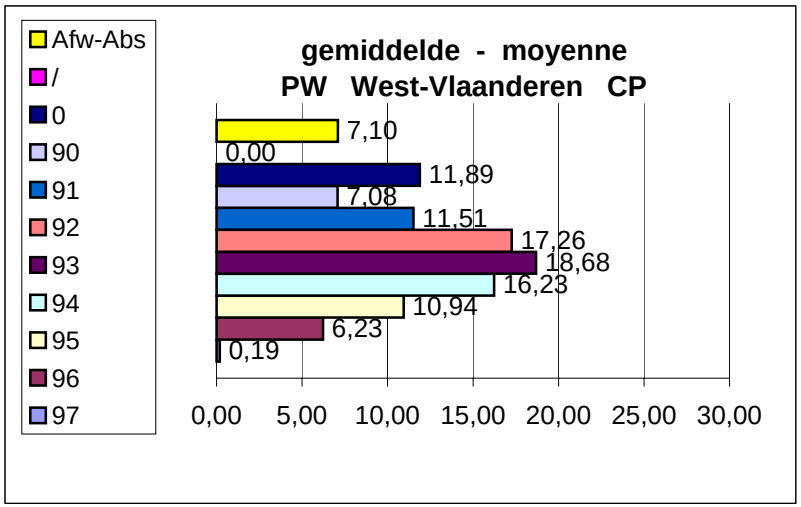
gemiddelde - moyenne
PW West-Vlaanderen CP
Afw-Abs
/
0
90
91
92
93
94
95
96
97
7,10
0,00
11,89
7,08
11,51
17,26
18,68
16,23
10,94
6,23
0,19
0,00 5,00 10,00 15,00 20,00 25,00 30,00