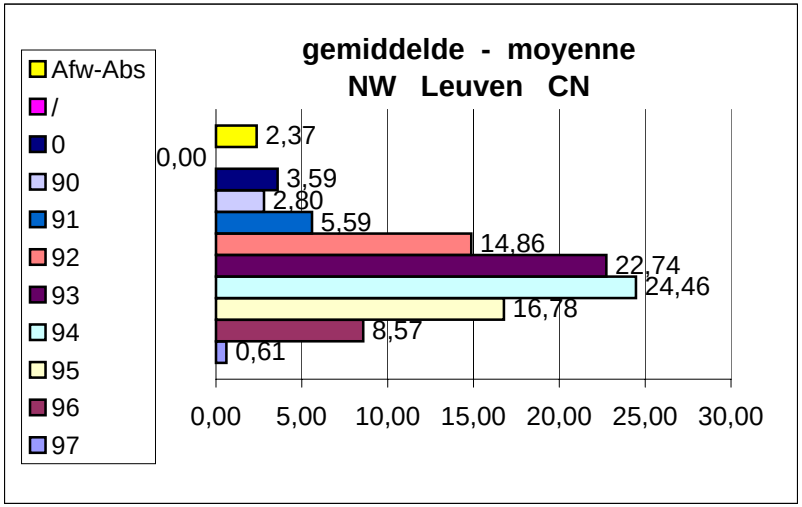
gemiddelde - moyenne
NW Leuven CN
Afw-Abs
/
0
90
91
92
93
94
95
96
97
2,37
0,00
3,59
2,80
5,59
14,86
22,74
24,46
16,78
8,57
0,61
0,00 5,00 10,00 15,00 20,00 25,00 30,00

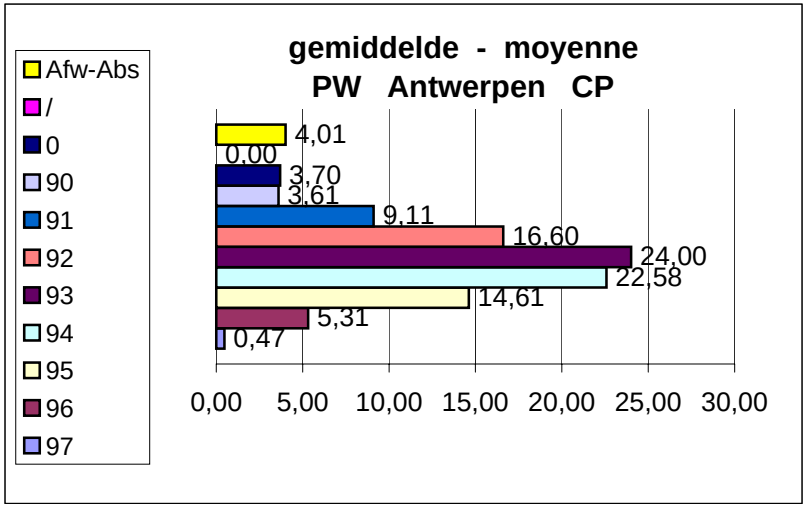
gemiddelde - moyenne
PW Antwerpen CP
Afw-Abs
/
0
90
91
92
93
94
95
96
97
4,01
0,00
3,70
3,61
9,11
16,60
24,00
22,58
14,61
5,31
0,47
0,00 5,00 10,00 15,00 20,00 25,00 30,00

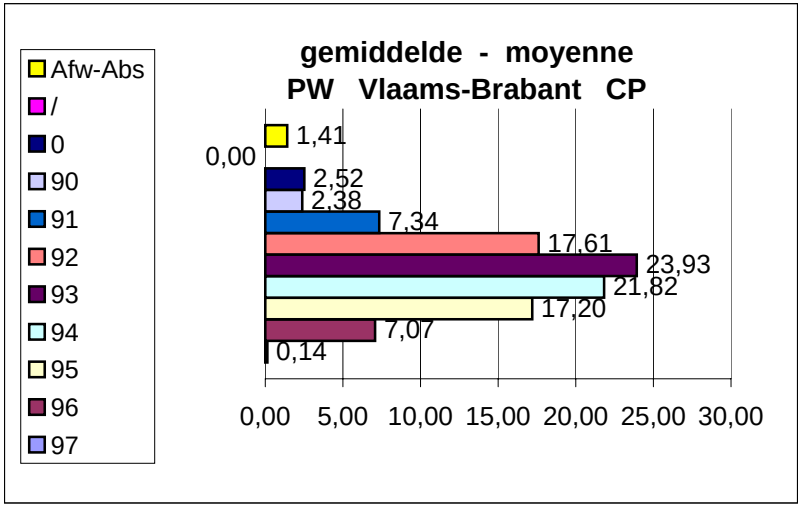
gemiddelde - moyenne
PW Vlaams-Brabant CP
Afw-Abs
/
0
90
91
92
93
94
95
96
97
1,41
0,00
2,52
2,38
7,34
17,61
23,93
21,82
17,20
7,07
0,14
0,00 5,00 10,00 15,00 20,00 25,00 30,00

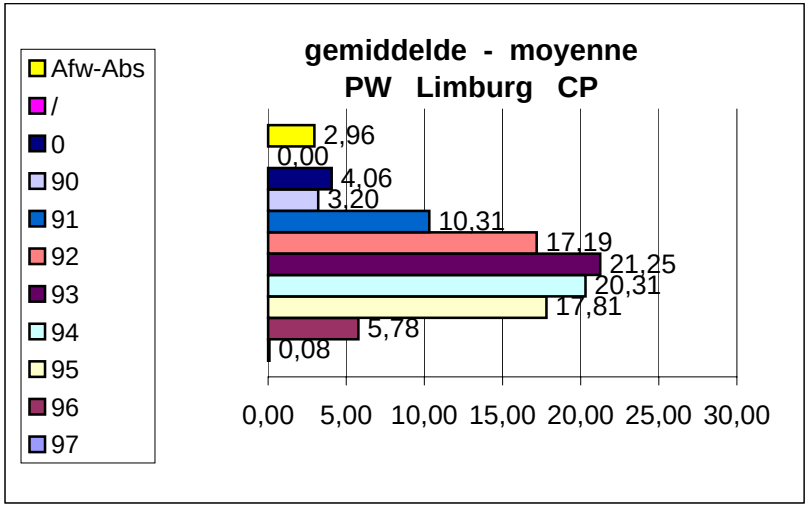
gemiddelde - moyenne
PW Limburg CP
Afw-Abs
/
0
90
91
92
93
94
95
96
97
2,96
0,00
4,06
3,20
10,31
17,19
21,25
20,31
17,81
5,78
0,08
0,00 5,00 10,00 15,00 20,00 25,00 30,00

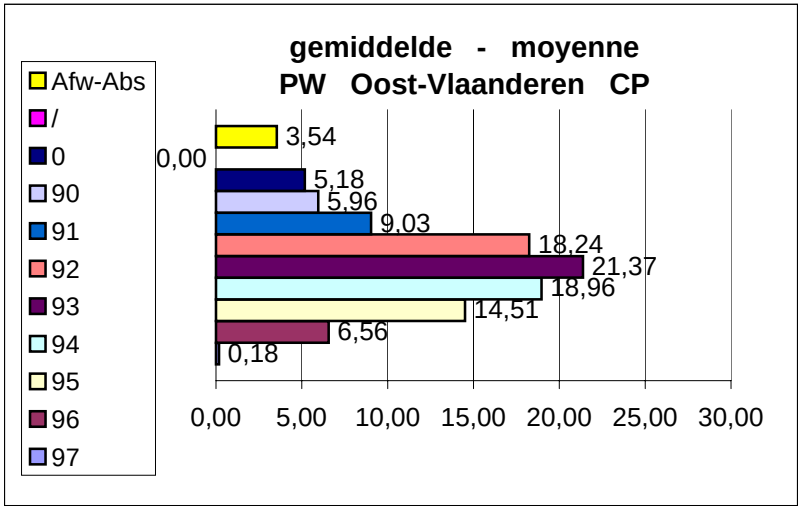
gemiddelde - moyenne
PW Oost-Vlaanderen CP
Afw-Abs
/
0
90
91
92
93
94
95
96
97
3,54
0,00
5,18
5,96
9,03
18,24
21,37
18,96
14,51
6,56
0,18
0,00 5,00 10,00 15,00 20,00 25,00 30,00

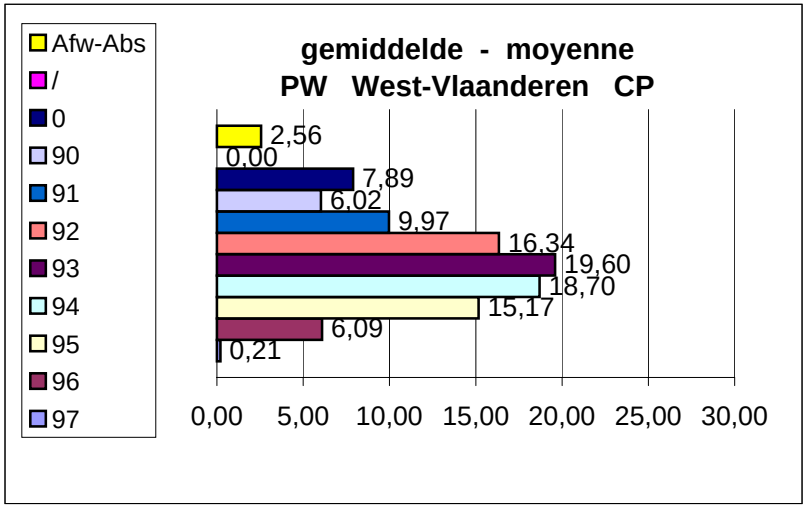
gemiddelde - moyenne
PW West-Vlaanderen CP
Afw-Abs
/
0
90
91
92
93
94
95
96
97
2,56
0,00
7,89
6,02
9,97
16,34
19,60
18,70
15,17
6,09
0,21
0,00 5,00 10,00 15,00 20,00 25,00 30,00