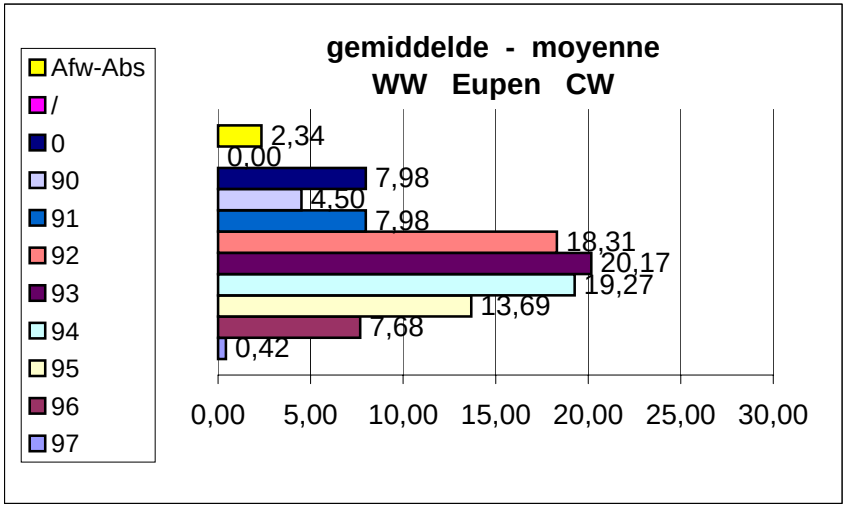
gemiddelde - moyenne
WW Eupen CW
Afw-Abs
/
0
90
91
92
93
94
95
96
97
2,34
0,00
7,98
4,50
7,98
18,31
20,17
19,27
13,69
7,68
0,42
0,00 5,00 10,00 15,00 20,00 25,00 30,00

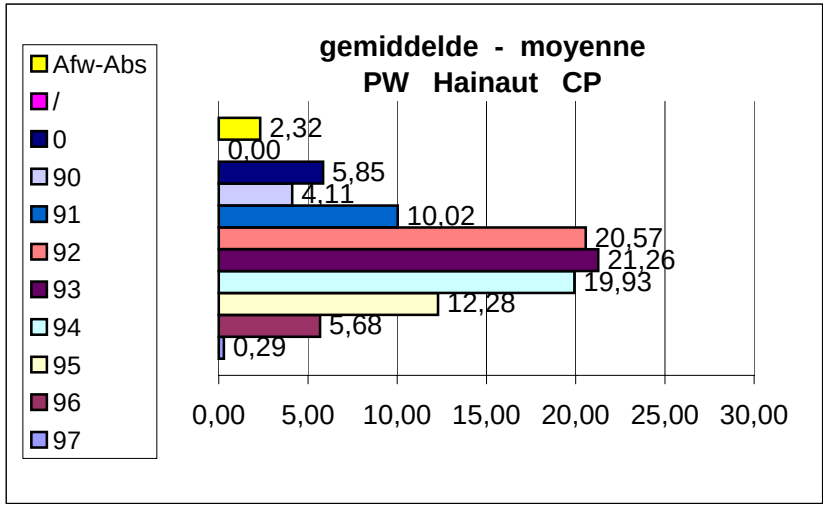
gemiddelde - moyenne
PW Hainaut CP
Afw-Abs
/
0
90
91
92
93
94
95
96
97
2,32
0,00
5,85
4,11
10,02
20,57
21,26
19,93
12,28
5,68
0,29
0,00 5,00 10,00 15,00 20,00 25,00 30,00

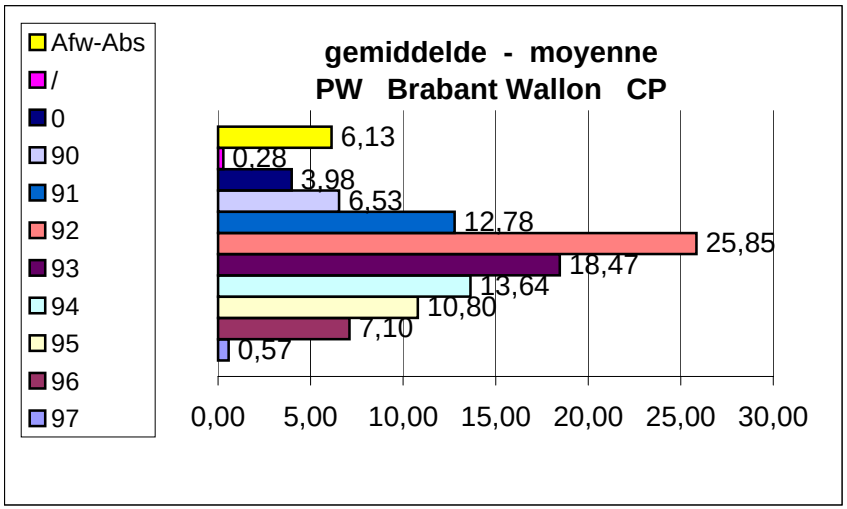
gemiddelde - moyenne
PW Brabant Wallon CP
Afw-Abs
/
0
90
91
92
93
94
95
96
97
6,13
0,28
3,98
6,53
12,78
25,85
18,47
13,64
10,80
7,10
0,57
0,00 5,00 10,00 15,00 20,00 25,00 30,00

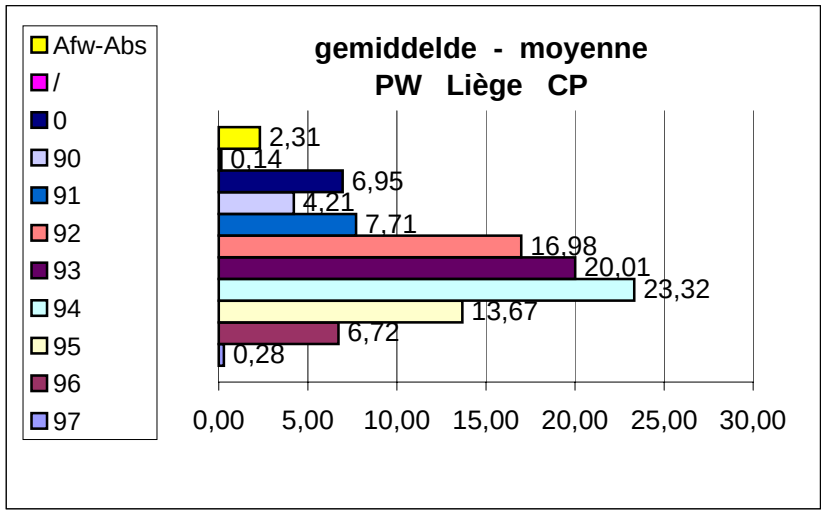
gemiddelde - moyenne
PW Liège CP
Afw-Abs
/
0
90
91
92
93
94
95
96
97
2,31
0,14
6,95
4,21
7,71
16,98
20,01
23,32
13,67
6,72
0,28
0,00 5,00 10,00 15,00 20,00 25,00 30,00

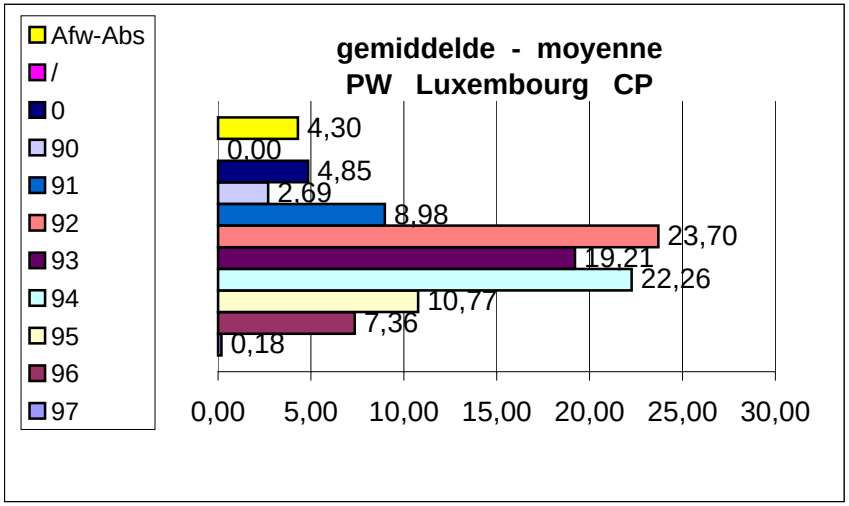
gemiddelde - moyenne
PW Luxembourg CP
Afw-Abs
/
0
90
91
92
93
94
95
96
97
4,30
0,00
4,85
2,69
8,98
23,70
19,21
22,26
10,77
7,36
0,18
0,00 5,00 10,00 15,00 20,00 25,00 30,00

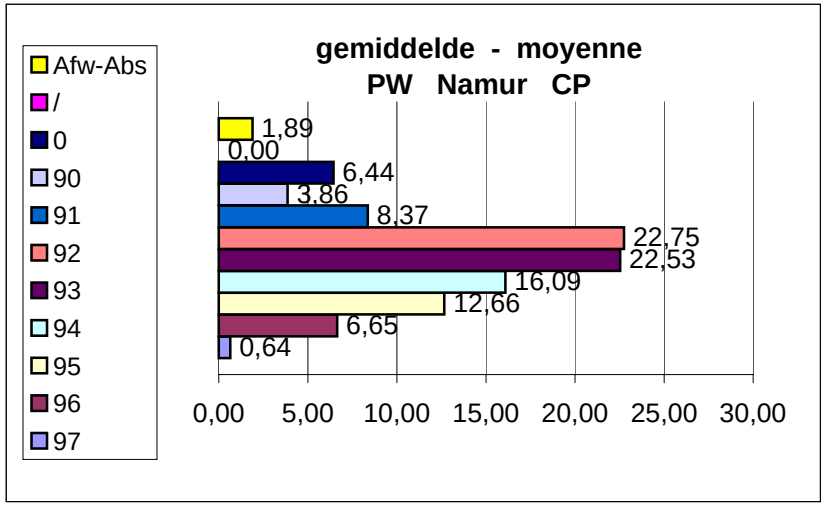
gemiddelde - moyenne
PW Namur CP
Afw-Abs
/
0
90
91
92
93
94
95
96
97
1,89
0,00
6,44
3,86
8,37
22,75
22,53
16,09
12,66
6,65
0,64
0,00 5,00 10,00 15,00 20,00 25,00 30,00