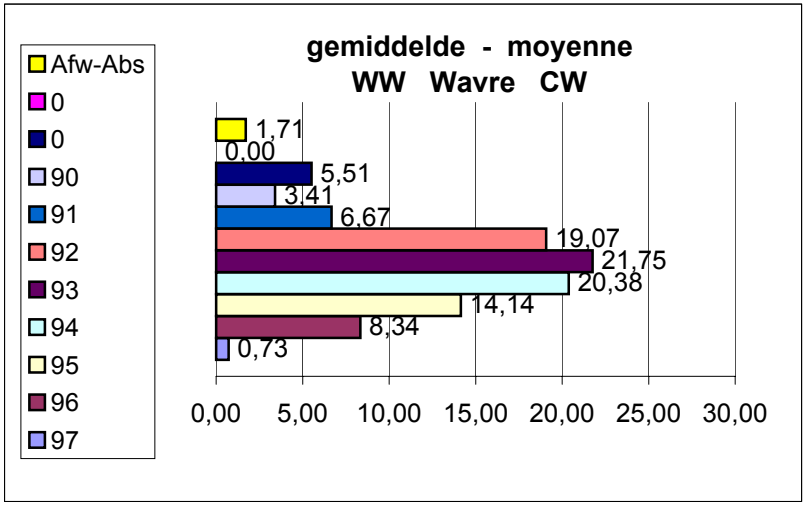
gemiddelde - moyenne
WW Wavre CW
Afw-Abs
0
0
90
91
92
93
94
95
96
97
1,71
0,00
5,51
3,41
6,67
19,07
21,75
20,38
14,14
8,34
0,73
0,00
5,00
10,00
15,00
20,00
25,00
30,00

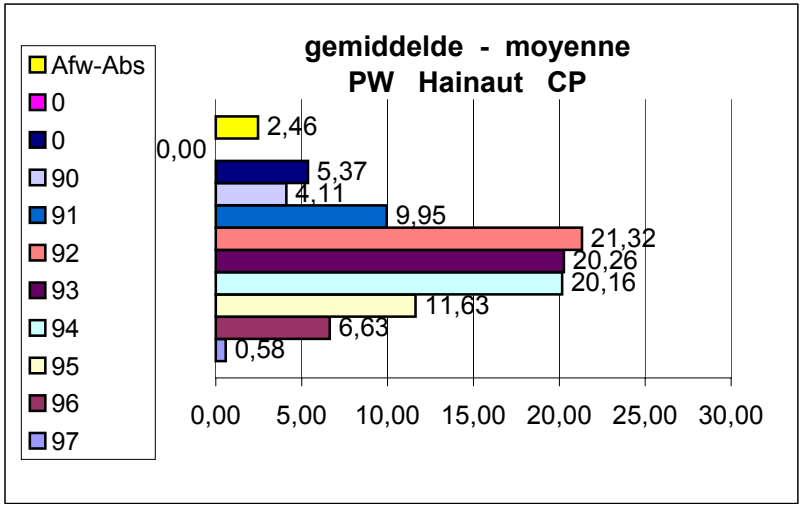
gemiddelde - moyenne
PW Hainaut CP
Afw-Abs
0
0
90
91
92
93
94
95
96
97
2,46
0,00
5,37
4,11
9,95
21,32
20,26
20,16
11,63
6,63
0,58
0,00
5,00
10,00
15,00
20,00
25,00
30,00

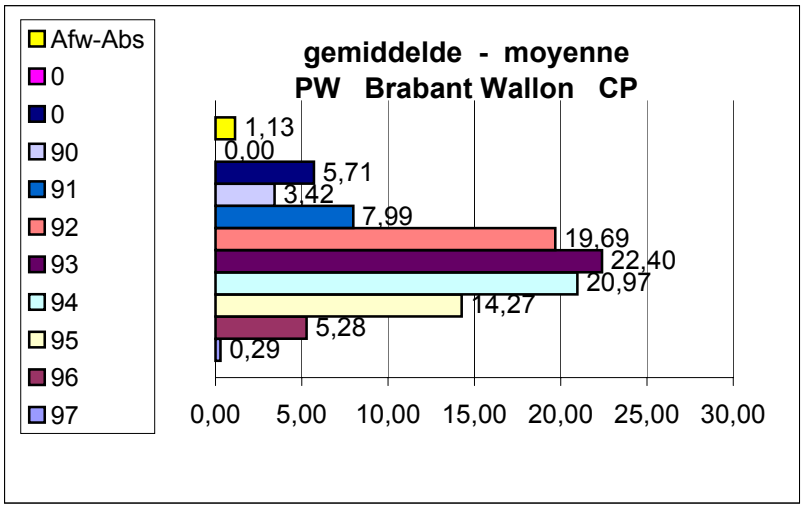
gemiddelde - moyenne
PW Brabant Wallon CP
Afw-Abs
0
0
90
91
92
93
94
95
96
97
1,13
0,00
5,71
3,42
7,99
19,69
22,40
20,97
14,27
5,28
0,29
0,00
5,00
10,00
15,00
20,00
25,00
30,00

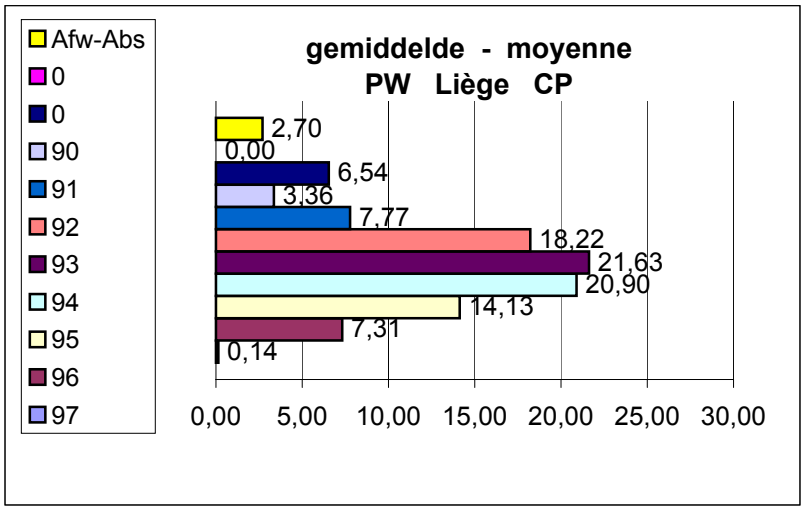
gemiddelde - moyenne
PW Liège CP
Afw-Abs
0
0
90
91
92
93
94
95
96
97
2,70
0,00
6,54
3,36
7,77
18,22
21,63
20,90
14,13
7,31
0,14
0,00
5,00
10,00
15,00
20,00
25,00
30,00

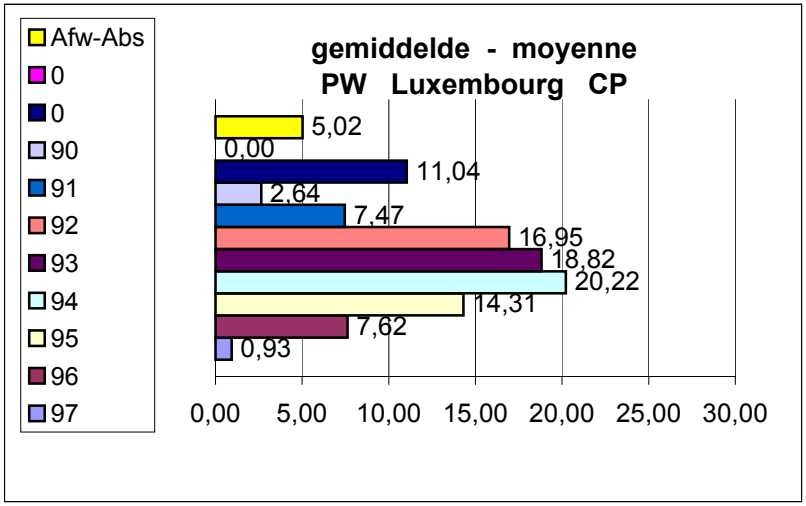
gemiddelde - moyenne
PW Luxembourg CP
Afw-Abs
0
0
90
91
92
93
94
95
96
97
5,02
0,00
11,04
2,64
7,47
16,95
18,82
20,22
14,31
7,62
0,93
0,00
5,00
10,00
15,00
20,00
25,00
30,00

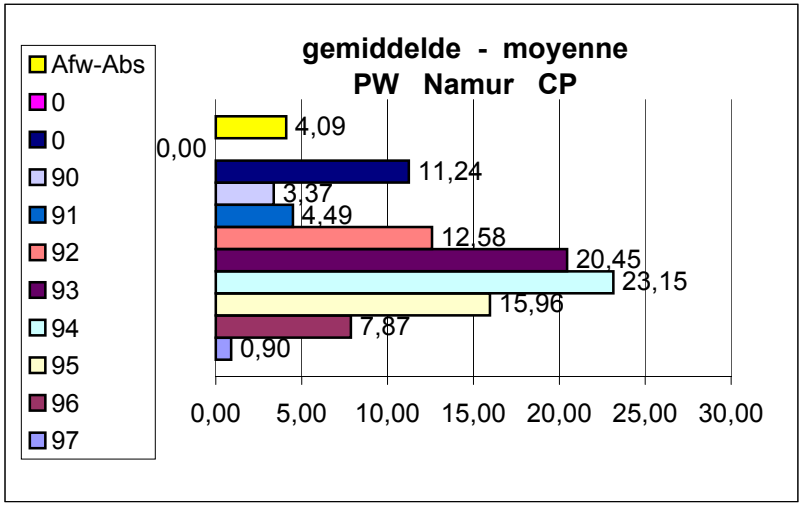
gemiddelde - moyenne
PW Namur CP
Afw-Abs
0
0
90
91
92
93
94
95
96
97
4,09
0,00
11,24
3,37
4,49
12,58
20,45
23,15
15,96
7,87
0,90
0,00
5,00
10,00
15,00
20,00
25,00
30,00